

All T's are not

Equal:

Perspectives from

Perspectives from USAID/Rwanda

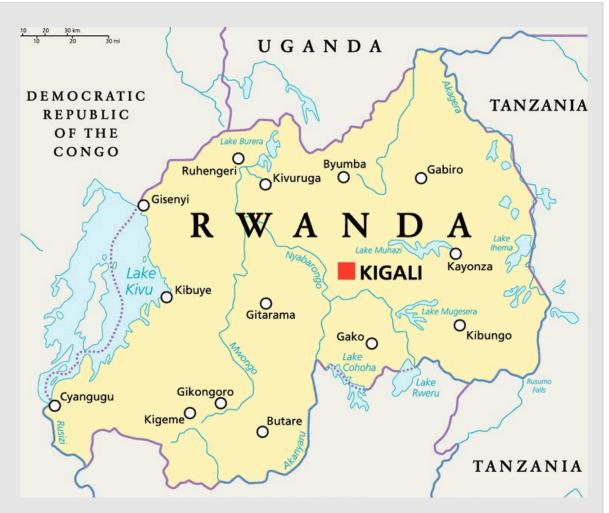
2015 Global Education Summit @USAIDEducation

#LetGirlsLearn

#endpoverty

Rwanda at a Glance

- 11.7 m/2.3 m primary
- 2400 schools
- PI @ 7 years
- 2009 shift to English
- Recent National Curriculum reform



USAID/Rwanda Recent Reading Activities

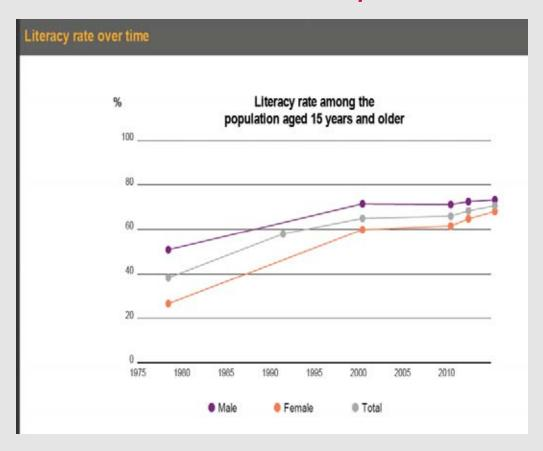
Literacy, Language and Learning (L3) \$26.7 m, Cooperative Agreement August 2011-January 2017

Reading, Math, and English (PI-P4)

Instructional Materials
Kinyarwanda, Math and
English

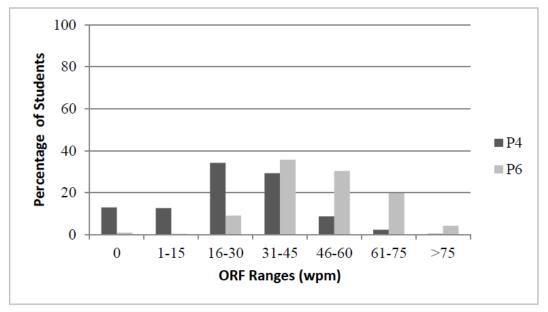
Ministry Capacity

Rwanda Basic Education Sector Snapshot

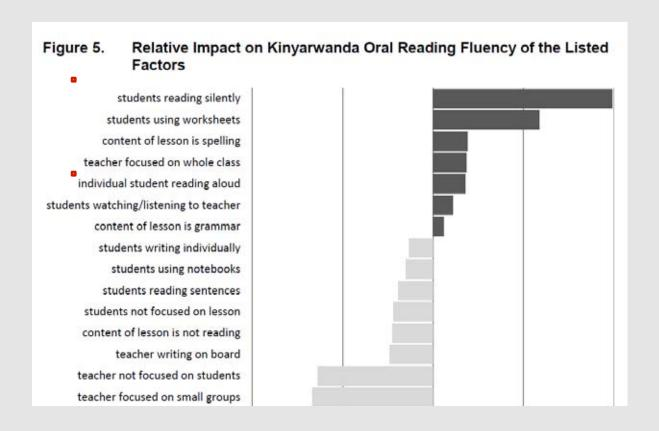


Reading Outcomes in Rwanda: What's Really Going On?

Figure 1. Kinyarwanda Oral Reading Fluency (ORF) – P4 and P6 (Beginning of Academic Year)



Rwanda Reading Outcomes: What Works?



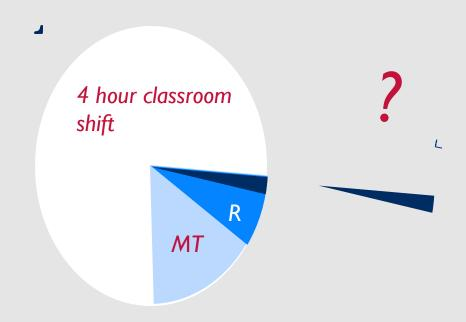
The Biggest 'T'?: **Time**

Structural Challenges:

- Shifts & Multi-Levels
- Class Sizes
- Transition to LOI
- Blocks & Pacing



Time Enough For Reading?



...Way forward

